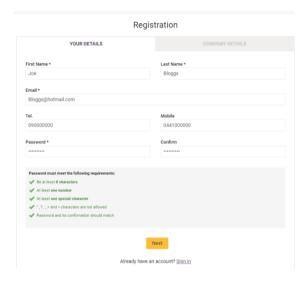
How to Register

Registration is only performed once (providing the details of the email address do not change). Firstly, go to http://i2.saiqlobal.com/ and click on the **New Registration** button



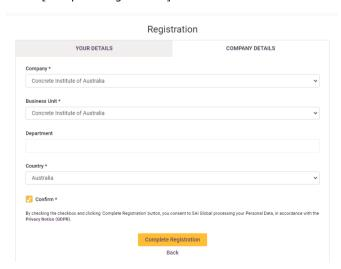
Below Registration page will populate, complete Your Details tab. Click [Next]



Company Details tab will populate, enter the following:

- Company Concrete Institute of Australia
- Business Unit Concrete Institute of Australia
 **Please Note, do NOT select "other" in this drop down
- Department Leave Blank
- County Australia
- Tick Confirm box

Click [Complete Registration]



You will receive below confirmation:



Check Your Emails for an email from i2i SAIG Helpdesk:

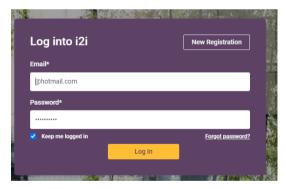
i2i SAIG Helpdesk SAI Global Registration Confirmation No preview is avail...

Email will request Confirmation as below, click [Confirm Sign-in Registration]



You will then be redirected to the i2i Standard Platform, log in

- Enter email & Password, as below:
- [Log in]



When you initially enter the site, you will be required to agree to SAI Globals Privacy policy.

- Tick Confirm to allow SAI Global to process your details.
 For a full Privacy policy, click on "here" link in platform
- [Continue]



You are now in the Concrete Institutes Australian Standard platform:



Trouble Shooting

If you receive the below error, please contact i2i



Support Contact

- <u>I2iSupport-APAC@saiglobal.com</u>
- 131 242